

emco entrance matting systems

Strong protective shield for the entrance



Contents

General and background knowledge

This is why entrance matting systems are worthwhile emco advantages at a glance The emco 3-zone cleaning system Using 3-zone cleaning correctly

emco products

The difference between DIPLOMAT and MARSCHALL		12
emcoentrance mats Premium vs. emcoentrance mats Original		14
emcoentrance mats Premium with Performance inserts		16
emcoentrance mats Original with standard inserts		18
Dirt collection zones individually arranged		20
emcoinstallation frames and other accessories		22
emco clean-off		24
Clean-off in the entire building		26

emco special solutions

emcospecial solutions Services International references

	28
	32
	34

4

6

8

.....

.....

..... 10

Gelderlandplein, Amsterdam (NL) Architects: Rijnboutt Architecten, Amsterdam Products: emco 3-zone cleaning with emco MARSCHALL PREMIUM

Gelderlandplein





This is why entrance matting systems are worthwhile **Safe, clean, sensational**

The entrance area is your building's ambassador. However, it is also the bottleneck through which everyone enters. This means that large quantities of street dirt accumulate here every day. An enormous challenge, which must be met intelligently. Entrance matting systems by emco provide systematic and powerful protection, like a protective shield. Not only dirt but accidents caused by slipping and damage have hardly any chance. For a radiant first impression.

Dirt collection zone

Did you know ...

... that emco entrance matting systems ensure the value of your building is consistently maintained? Entrance areas are bottlenecks that every visitor passes through. The entrance area is therefore not only exposed to particular stress, it also protects the entire building from moisture, dirt and dust. This is why it needs valuable support. emco entrance matting systems protect every square metre of your property.



emcoadvantages at a glance

Highly convincing

As a strong protective shield for the entrance, emcoentrance matting systems must be able to do much more than simply deal with dirt. They must always be ready for use, stand up to high stress and also be able to cope with crowds without any problems. The focus is equally on the protection of people and property. emcoentrance matting systems score points with six outstanding advantages:





The emco 3-zone cleaning system

3 power zones for spotless cleanliness

It is the combination of three different zones that makes the emcoentrance matting system so powerful. Each individual zone is in itself extremely effective and enormously resilient, but together they develop their full power. The first zone has special inserts to prevent coarse dirt from entering the building. The second zone with a nonslip insert material ensures that fine and damp dirt is removed. The third zone absorbs residual moisture and dirt and not only helps prevent accidents caused by slipping, but also prevents dirt being brought into the building from the mats themselves. Only emco helps alleviate dirt by using there powerful triple action combination.

Did you know ...

... that emco entrance mats keep them selves perfectly clean?

Most of our emcoentrance mats are designed in such a way that after the dirt has been removed, it falls through the gaps into the mat well. This guarantees their high degree of functionality. At the same time, emcoentrance mats are particularly easy to clean because they can be rolled up. When it is time to clean the mat well, the entrance mat can simply be rolled up, lifted out and stored away. The mat can then simply be re- fitted with ease.





۲

Dirt collection zone 1 Catches coarse dirt



1 2 3

Dirt collection zone 2 Removes fine dirt and moisture





Dirt collection zone 3 Absorbs residual moisture and dirt

0000

1

1

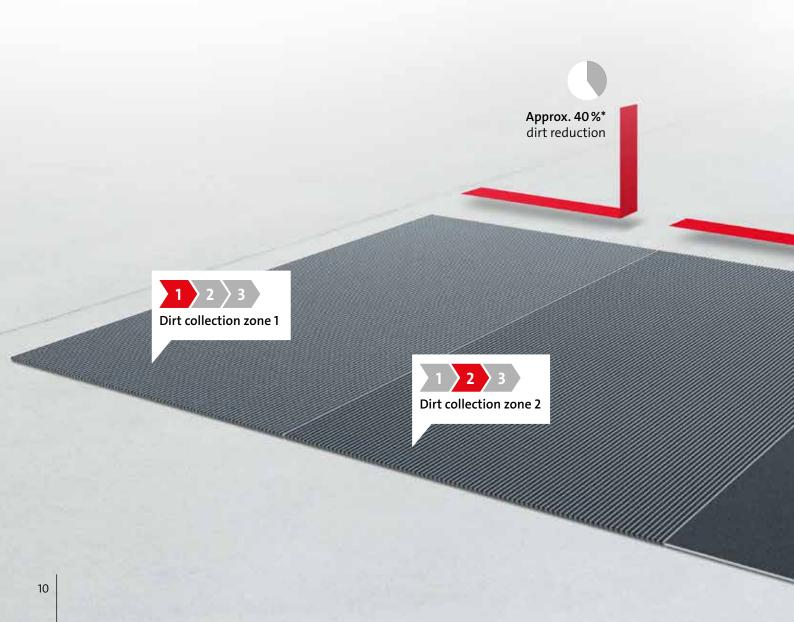
<u>ARRAMARAA</u>



Using 3-zone cleaning correctly

Easy to install – threefold savings

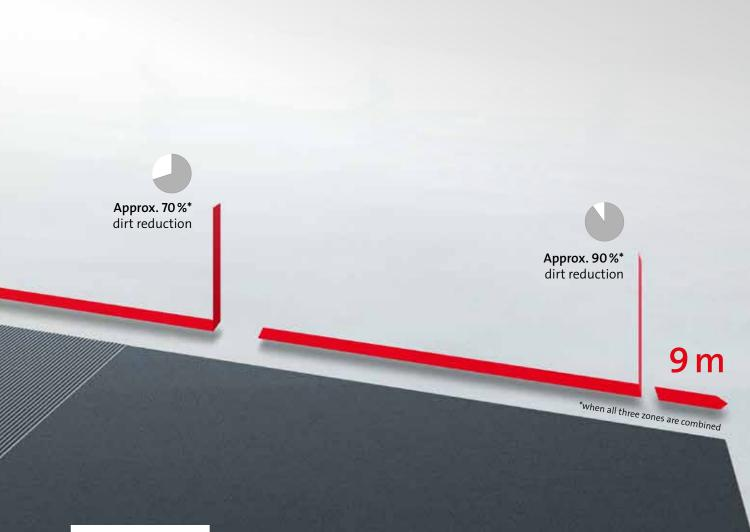
Give your entrance matting system just as much attention as your internal floor covering – it is worth it, for emco 3-zone cleaning not only provides comprehensive protection against dirt and damage to internal floor finishes, it also ensures that expensive cleaning costs are reduced step by step. Each zone alone already reduces the need for cleaning, but when installed as a complete system, you will have the power of 3 zones that will reduce the dirt input by up to 90 %.



Did you know ...

... that the perfect length of an entrance matting system is at least 9 metres?

In a worst-case scenario, every visitor carries up to 12 grams of dirt into a building. Course dirt, fine dirt, moisture and in winter, even aggressive de-icing salt. In order to collect all this dirt reliably, we recommend a 12 step contact or 3 wheelchair revolutions on our entrance matting system. With an average stride length of 75 cm, this means that the optimum length of the emco entrance matting system is at least 9 metres. = 12 contacts



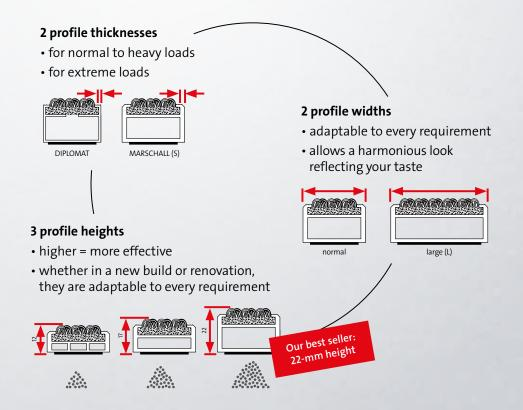




The difference between DIPLOMAT and MARSCHALL

It comes down to the profile

We have extended our system so that you can choose your ideal emco entrance mat without having to consider the load or the installation requirements. All emco entrance mats are now available in the standard profile heights 12, 17 and 22 mm. And we have also optimised our profile widths for you: in the Premium variant, all inlays are now also available in a wide version. In the Original variant, the ribbed carpet inserts are available in a wide version as well. In addition to that, all emco entrance mats are available with two load capacities. The DIPLOMAT profile is the right choice for buildings with normal to heavy loads, while the MARSCHALL profile offers exceptional protection for extremely heavy loads. So you always have the right mat for the job. And if the requirements change, for example after renovation work, you can simply retrofit the existing system.



emco MARSCHALL

9



For entrances with extreme loads, e.g. shopping centres, airports, hospitals and railway stations.



emco **DIPLOMAT**



For entrances with normal to heavy loads, e.g. for residential, commercial and general office buildings







emco entrance mats Premium vs. emco entrance mats Original

You have the choice!

In addition to our Standard inserts, we have developed a range of completely new Performance inserts so that you can benefit from such strong properties as approved fire certification and reduction in walking noise. But no matter which format you choose, you can always be assured of a top quality matting system.

We have completely optimised our entrance matting system for you:



Easier orientation

Clear structuring of our products for even easier selection and combination



TÜV-certified products

Both our Premium and our Original products have been intensively tested by TÜV.



Consistent design

Thanks to the new variety of Performance inserts, you can easily develop a uniform design.



Greater efficiency

emco entrance mats now absorb even more dirt and moisture while reducing walking noise. They are also significantly more durable and abrasion-resistant.



System extension

emco entrance mats are now available in all standard profile heights and insert widths for normal and heavy loads (in the Premium version).

Entrance mats Original

anti slip approvedtested stressclassic design

Entrance mats Premium

increased moisture absorption
 increased dirt absorption
 anti slip approved
 stress class suitable for properties
 approved fire certification
 uniform design
 compliance with emission regulations
 manufactured using polyamide inserts





emcoentrance mats Premium with Performance inserts

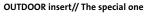
DIPLOMAT PREMIUM and MARSCHALL PREMIUM

New variety with smart extras



1 2 3 Dirt collection zone 1

Colours



- $oldsymbol{\mathbb{S}}$ also suitable for outdoor use
- ☑ good scraping properties
- ${\ensuremath{\overline{\rm C}}}$ optimum absorption of coarse dirt
- ☑ high abrasion resistance
- ✓ radiant colours







Anthracite 85.01

Brown 85.02

Red 85.03



Dirt collection zone 2

Colours

CARE insert// The robust one 🗹 highly robust ☑ high light fastness Seffective dirt reduction Geffectively protects high-quality floor coverings











Beige 47.04

MAXIMUS/MAXIMUS IMAGE insert// The individual one

- ☑ individually printable (MAXIMUS IMAGE)
- Shigh quality tufted velour
- excellent protective properties
- ☑ optimum yarn mix for absorbing dirt







Black mottled 81.01



Brown 80.04

Custom-printed MAXIMUS IMAGE insert available in 45 different colours





Dirt collection zone 2

Colours

CONFORM insert// The ecological one ✓ exclusive velour ☑ made from regenerated resources (Econyl)

Shighly versatile

☑ colouring specially matched to wood







Anthracite 76.01

Brown 76.04

Beige 76.02

INNOVA insert// The clever one S hides dirt particularly well ☑ distinguished appearance ☑ consistent dirt reduction ☑ improves room acoustics







Anthracite 36.02

Grey 36.03

(S)

Large (SL)

Black 36.01

Our best seller: 22-mm height

Swww.emco-bau.com/Premium

The field of application

Depending on the type of load, you can choose between two different emco profiles for your entrance mat Premium with Performance insert:





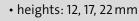
muantama.

Large (L)

emco DIPLOMAT PREMIUM

For entrances with normal to heavy loads

• e.g. for residential, administrative and office buildings



• all inserts also available in a wide profile (L)

emco MARSCHALL PREMIUM

For entrances with extreme loads

- e.g. for shopping centres, airports, hospitals and railway stations
- heights: 12, 17, 22 mm
- all inserts also available in a wide profile (L)





emcoentrance mats Original with Standard inserts

DIPLOMAT ORIGINAL and MARSCHALL ORIGINAL

Proven quality and cleaning performance

1 2 3 Dirt collection zone 1 Colours Rubber insert* ${\ensuremath{\overline{\rm v}}}$ for extra-large amounts of coarse dirt ☑ high abrasion resistance $\ensuremath{\boldsymbol{\boxtimes}}$ resistance to weathering ☑ elegant appearance ☑ also suitable for outdoor use Black Cassette brush insert* ${\ensuremath{\overline{\rm C}}}$ for extra-large amounts of coarse dirt Sespecially durable brushes ☑ resistant to weathering ☑ high abrasion resistance ☑ also suitable for outdoor use Black Grev * not available in large (L) version Dirt collection zone 2 Colours

Coarse fibre ribbed insert

particularly resistant to abrasionvery high dimensional stability

- 🗹 extreme durability
- $\boldsymbol{\boldsymbol{\boxtimes}}$ resistant to weathering



Swww.emco-bau.com/original



The field of application

Depending on the type of load, you can choose between two different emco profiles for your entrance mat Original with Standard insert:



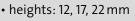


Large (SL)

emco DIPLOMAT ORIGINAL

For entrances with normal to heavy loads

• e.g. for residential, administrative and office buildings



• ribbed inserts also available in a wide profile (L)



(S)

46,5 A A A A A

Large (SL)



emco MARSCHALL ORIGINAL

For entrances with extreme loads

- e.g. for shopping centres, airports, hospitals and railway stations
- heights: 12, 17, 22 mm
- ribbed inserts also available in a wide profile (L)






19



Dirt collection zones chosen independently

The cleaning boost for the entrance

You can structure your dirt collection zones individually so that you can benefit from the entire emco cleaning power, even when space is limited or the dirt load is particularly high. For example, you can combine inserts for different dirt collection zones to optimise dirt abrasion even when the installation length is limited. Additional emco profiles as well as the known profiles GCB, RCB and RG can be effectively combined to provide that extra cleaning effect. With separate scraper bars or brush strips fitted between the profiles, you can further increase the effectiveness of your emco entrance matting system. If you want different colors within the entrance mat, the Performance insert MAXIMUS Image is the right choice. You will find further information in the brochure "emco Design".



mhan

THE REPORT OF THE PARTY OF THE

Combination of ribbed carpet and rubber insert (RG)



Combination of ribbed carpet and cassette insert (RCB)

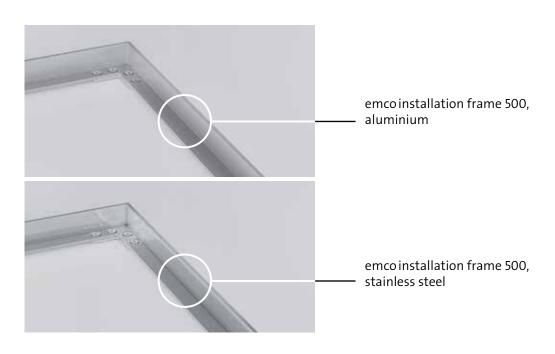





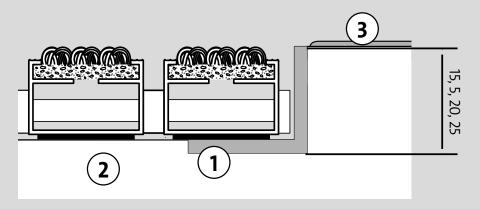
emco installation frames and other accessories

The anchor for your entrance matting system

emco installation frames keep your entrance matting system safely under control. In the basic version, the frames consist of high-quality angle profiles and are available in a wide variety of designs. Whether made of aluminium or stainless steel, rectangular or in special shapes especially for your building, the installation frames will win you over with their quality and flexibility. In addition to installation frames, our accessories also include cover strips and ramp edges. Our service team will be happy to advise you.







emco frame (1) screed (2) floor covering (3)



emco clean-off

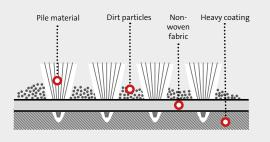
How to preserve the quality of your floor

Internal floor coverings suffer a constant loss in value due to dirt, in most installations, the dirt and grit often leads to damage such as scratches, permanent stains or also loss of colour intensity in textile coverings. It is therefore worth planning as long a clean-off area as possible and giving the dirt collection zone 3 plenty of room. This also increases slip resistance enormously on the subsequent floors, since it absorbs a lot of moisture. Optimally set up, it thus protects people and floor covering and also maintains a well-kept, distinguished appearance for your entrance in the long term.



Did you know that, ...

... thanks to special fibres, their unique arrangement and the use of an extremely absorbent fleece, emco clean-off floor coverings can absorb a lot of dirt and moisture? Compared to normal carpeting, they are tufted with a more open stitch density. This allows dirt to fall into the gaps instead of remaining on the surface.



Swww.emco-bau.com/clean-off





reduces accidents caused by slipping





Deichtorcenter Hamburg (D) Architects: BRT Bothe Richter Teherani, Hamburg Product: emco **MAXIMUS**



Clean-off in the entire building

Additional areas that are in need of dirt collection

Not only in the entrance area does sustainable protection from dirt pollution of all kinds pay off. This is why emcoentrance matting systems are also the right choice inside the building when it is a question of preventing dirt from being distributed. Heavily frequented areas, such as canteens benefit from the safe protection of emco clean-off just as much as the coffee corner on the office floor.

Did you know ...

... that a clean-off protects not only the entrance area?

It reliably protects you from dirt accumulation, ensures that moisture is not carried on and is much easier to replace if necessary. Clean-off floor coverings are therefore not limited to the entrance area alone, but can be used throughout the building to maintain its value and create an attractive appearance.





emco special solutions

Special requirements? No problem!

Some entrances require unique or special solutions. It might be due to extreme loading in an industrial entrance, disabled access or an unusual layout.

Tactile

Entrance mat solutions for visually impaired and blind persons.
SPIN® SAFE
TLS
MAXIMUS ASSISTANCE

Mat alternatives

Extremely resilient mats which ensure maximum cleanliness in the industrial sector.

PLAZA

Modular/closed

A closed and extremely hard wearing reversible entrance mat suitable for surface or recessed installations. TWINGUARD AVIATOR

Rubber honeycomb mats

Highly versatile rubber honeycomb mats – robust, effective, universal.
☑ LIMBUS
☑ STRUCTURA

Dirt collection wells

Indispensable in the case or excessive amounts of dirt accumulating in heavily frequented entrance areas.
Dirt collection well
Substructure

All further information on our emco special solutions can be found in our product brochures or on the Internet

Swww.emco-bau.com/special solutions

emco SPIN® SAFE

emco dirt collection well

emco **PLAZA**

800

Ľ



emcospecial solutions

Personalised design for real eye-catchers

Individual entrances can be created with entrance matting systems by emco – not only in style and colour. Our special design options turn every entrance area into a real highlight – with curved mats, custom stainless elements and high quality illuminated frames. The ideal options, particularly for entrances with round shapes.

emco MAXIMUS IMAGE

The perfect design element with individual printing for creative and image-conscious people.

emco INOX®

Laser cut personalized stainless steel elements as advertising media – the finishing touch for the entrance mat. ☑ LINEO ☑ QUADRO

emco T-PROFILE

Aluminium profile for creating the visual separation of adjacent entrance mats.

emco COLOR EDITION

Aluminium profiles anodised in colour – for an even more colour-coordinated design for your entrance matting system.

emco **RADIAL**

A uniquely curved profile for a architecturally sophisticated properties.

All further information on our emco design solutions can be found in our product brochures or on the Internet

Swww.emco-bau.com/special-solutions



emco RADIAL







Black

Mid-Bronze

Stain

s Steel

emco T-PROFILE

Gold

emco INOX® LINEO

emco MAXIMUS IMAGE

A STANCE

Services

360° service just in case

We want to make your everyday life as simple as possible: take advantage of our convenient services such as cleaning or site measuring. Our experts are always on hand to help. In addition to basic components, we also provide comprehensive accessories for the entrance area, giving you maximum freedom of design.

Consulting service

If you have any questions about a product, particularly tricky installation situations or comprehensive planning, simply contact us and we will support you.

Measuring service

Our experts can facilitate your planning enormously by measuring the entrance area with the help of a laser measuring device and their technical know-how.

Refurbishment service

Benefit from our replacement service. When emcosystems need to be renovated, our professionals will either replace the inserts or, if necessary, the entire mat system.

Repair service

If you need a partial repair, such as the replacement of a profile, emco offers fast on-site service.

Installation service

For extra comfort: our professionals can carry out the complete installation of your emcoentrance mats.

CONTACT TECHNICAL SERVICE How to reach us: Tel: +49 591 / 9140 - 501 kundendienst-bau@emco.de www.emco-bau.com/service Consulting service





Refurbishment service

Repair service


EITICO





International references At home in the world

It is not only in Germany that people rely on the powerful protection of emco. Whether in Sweden, France or Belgium, wherever valuable architecture and highly frequented public buildings require reliable protection against dirt, clever operating companies, flooring experts and investors rely on the powerful 3-zone cleaning system.





Liège railway station, Belgium Architect: Santiago Calatrava



Auditorium AZ Groeninge Kortrijk, Belgium Architects: Dehullu Architecten Libeskind Villa, Germany Architect: Daniel Libeskind



Certificates



More from emco:



emco carpet mats - individual in shape and design

Carpet mats by emco stand for top processing quality and maximum individuality. In addition to standard formats, shape mats are possible in almost any format. 80 bright colours can be created.



emco swimming pool grates – safe, hygienic and durable

Swimming pool grates by emco efficiently collect overflow water, are gentle on the feet and meet the highest safety and hygiene standards. The grates have an embossed safety profile and safety certification, they can also be produced in almost any shape.



emco **service**

We know how diverse project requirements can be. That's why we are happy to work with you to develop solutions for your project and offer many other practical services:

- telephone, digital and personal project guidance
- personal contact at www.emco-bau.com
- texts for invitation to tender at www.emco-bau.com

emco Bautechnik GmbH Postfach 1860 D-49803 Lingen (Ems) Germany Tel. (+49) 591 9140 500 Fax (+49) 591 9140 852 bau@emco.de

www.emco-bau.com

